

DISCLAIMER:

These floors plans are for guidance purposes only and were prepared from preliminary plans and indicative layouts before the completion of the properties. Wardrobes and furniture as shown are not included but are merely a guide and an indication of suggested layout. Please note kitchen and bathroom layouts are also an indicative layout. Please ask for more detailed drawings when available. Prospective purchasers should not rely on this information and must ensure their solicitor checks the plans and specification attached to their contract.

Apartment plans are deemed to be correct but precise details may vary.

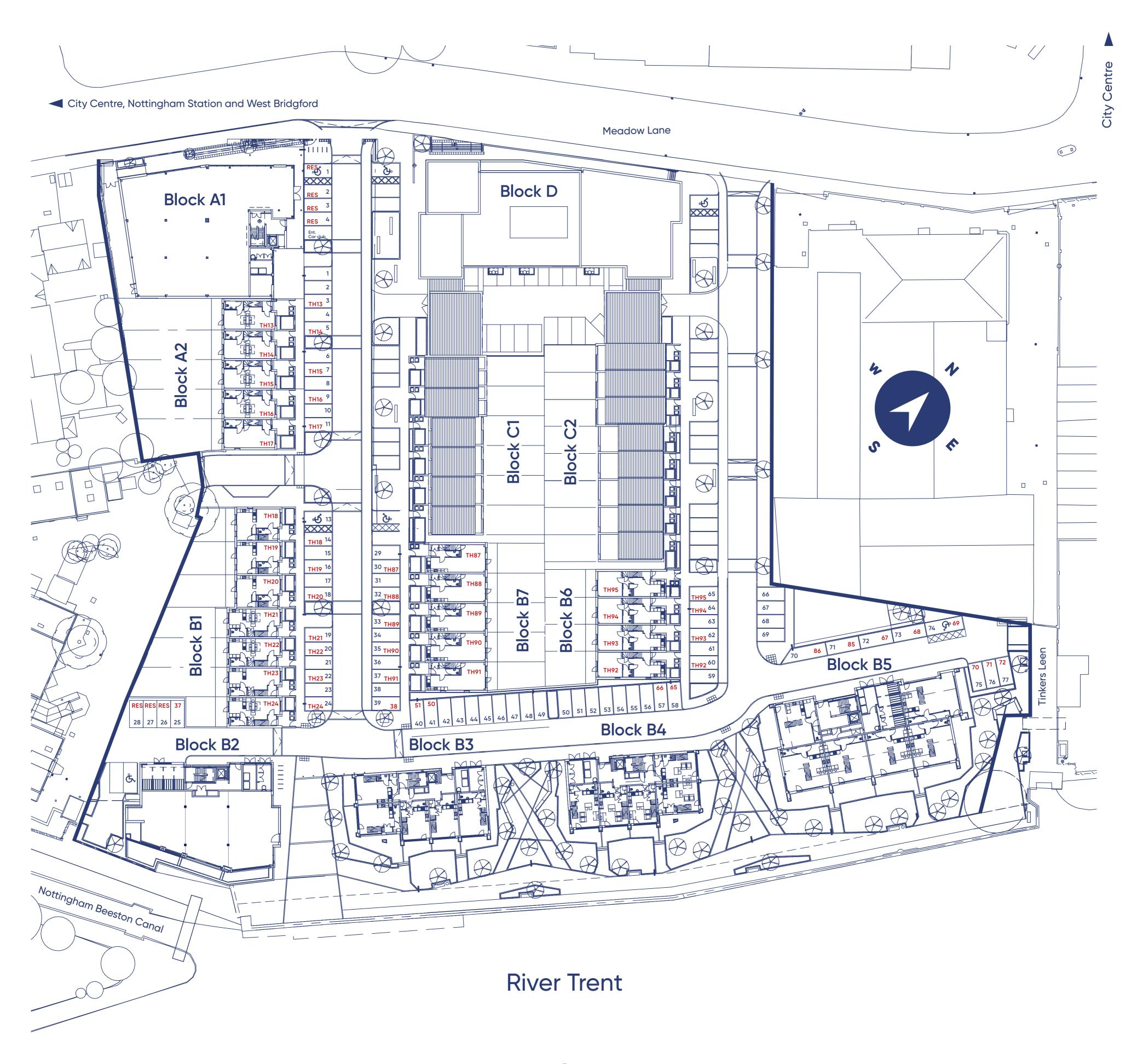
Internal area is accurate to within 5%.



INVESTIN PLC

FLOOR PLANS AND MEASUREMENTS

APARTMENTS + TOWNHOUSES



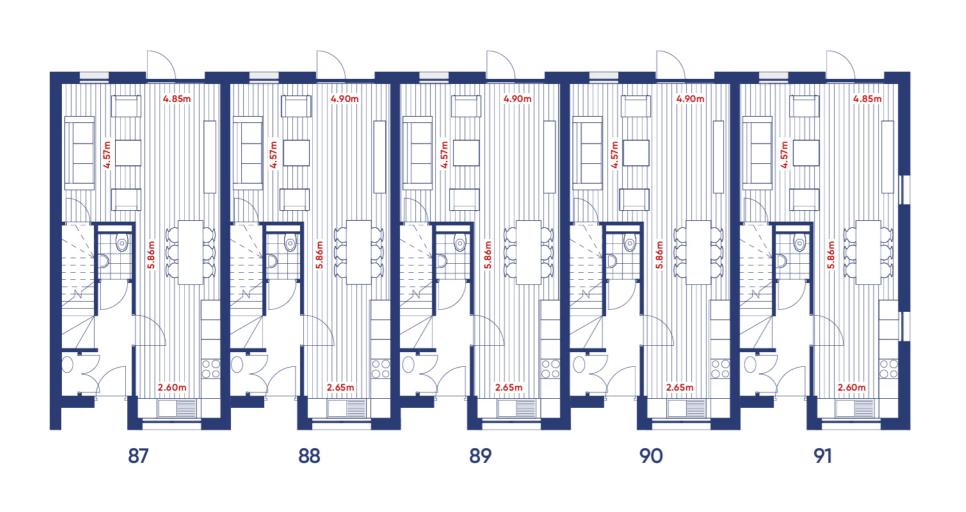




Front Elevation



Front Elevation



Ground floor

Townhouse 87 - 4 bed 140 sq m / 1,507 sq ft	Townhouse 88 - 4 bed 142 sq m, 1,528 sq ft	Townhouse 89 - 4 bed 141 sq m, 1,518 sq ft	Townhouse 90 - 4 bed 141 sq m, 1,518 sq ft
Terrace 5.02 sq m / 54 sq ft	Terrace 5.02 sq m / 54 sq ft	Terrace 5.02 sq m / 54 sq ft	Terrace 5.02 sq m / 54 sq ft

Townhouse 90 - 4 bed
141 sq m, 1,518 sq ft

Terrace
5.02 sq m / 54 sq ft

Townhouse 91 - 4 bed
140 sq m / 1,507 sq ft

Terrace
5.02 sq m / 54 sq ft



Ground floor

Townhouse 95 - 4 bed 142 sq m, 1,528 sq ft

Terrace 5.02 sq m / 54 sq ft

Townhouse 92 - 4 bed	Townhouse 93 - 4 bed	Townhouse 94 - 4 be
142 sq m, 1,528 sq ft	144 sq m, 1,550 sq ft	144 sq m, 1,550 sq ft
Terrace 5.02 sq m / 54 sq ft	Terrace 6.04 sq m / 65 sq ft	Terrace 6.04 sq m / 65 sq ft



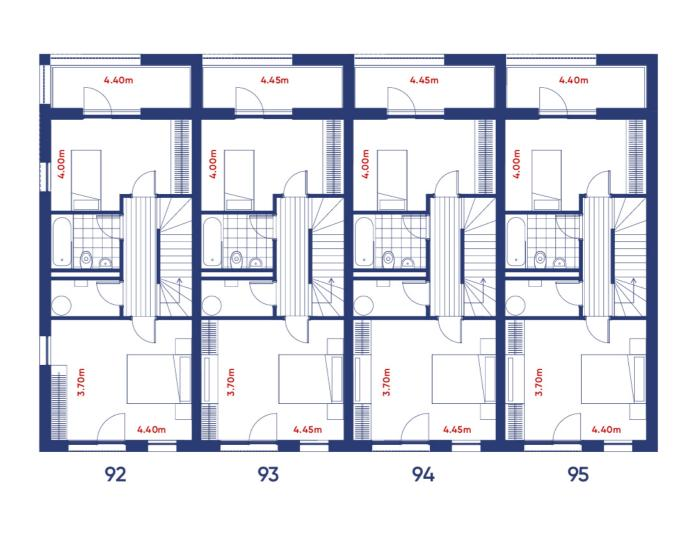
First floor



First floor



Second floor



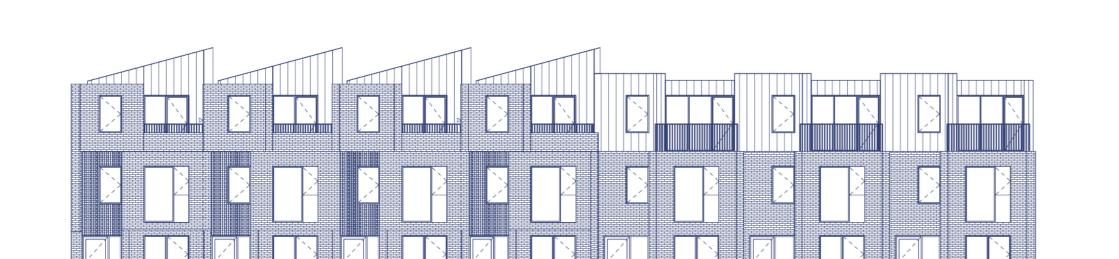
Second floor

SCLAIMER: These floors plans are for guidance purposes only and were prepared from preliminary plans and indicative layouts before the completion of the properties.





Block A2 / Houses 17 – 13



Front Elevation



Front Elevation



Ground floor

Townhouse 23 - 3 bed 119 sq m / 1,281 sq ft Townhouse 24 - 3 bed 121 sq m / 1,302 sq ft Terrace Terrace 7.99 sq m / 86 sq ft 7.99 sq m / 86 sq ft

Townhouse 22 - 3 bed 119 sq m / 1,281 sq ft Terrace

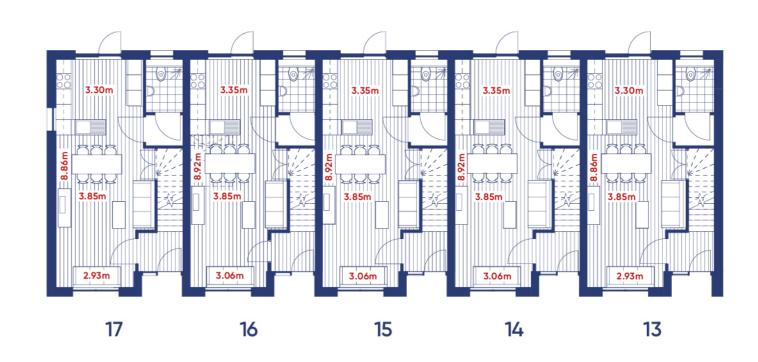
7.99 sq m / 86 sq ft

Townhouse 21 - 3 bed 119 sq m / 1,281 sq ft Terrace 7.99 sq m / 86 sq ft Terrace 9.01 sq m / 97 sq ft

Townhouse 20 - 3 bed 110 sq m / 1,184 sq ft 9.01 sq m / 97 sq ft

Townhouse 19 - 3 bed Townhouse 18 - 3 bed 110 sq m / 1,184 sq ft 108 sq m / 1,163 sq ft Terrace

9.01 sq m / 97 sq ft



Ground floor

Townhouse 17 - 3 bed Townhouse 16 - 3 bed 121 sq m / 1,302 sq ft 120 sq m, 1,292 sq ft Terrace 6.97 sq m / 75 sq ft 6.04 sq m / 65 sq ft

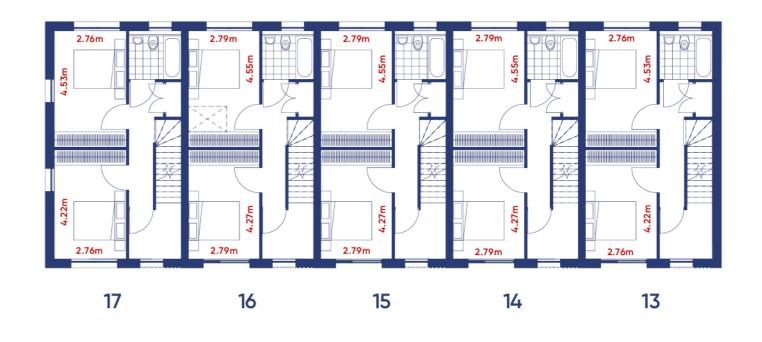
Townhouse 15 - 3 bed 120 sq m, 1,292 sq ft 6.04 sq m / 65 sq ft

Townhouse 14 - 3 bed 120 sq m, 1,292 sq ft Terrace 6.04 sq m / 65 sq ft

Townhouse 13 - 3 bed 121 sq m / 1,302 sq ft Terrace 6.97 sq m / 75 sq ft



First floor



First floor





Second floor



Second floor





Block B2 / Apartments 25 – 38

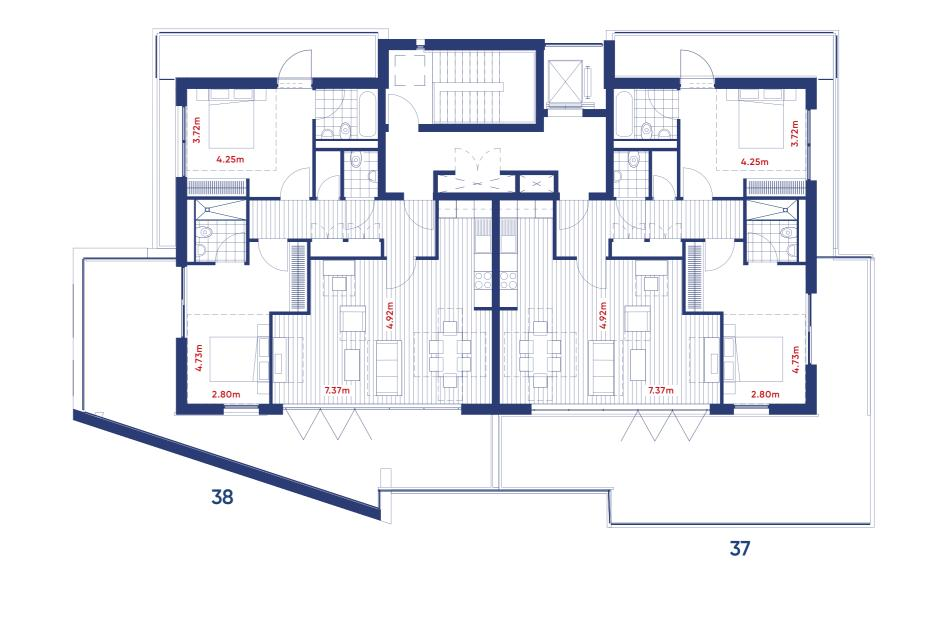












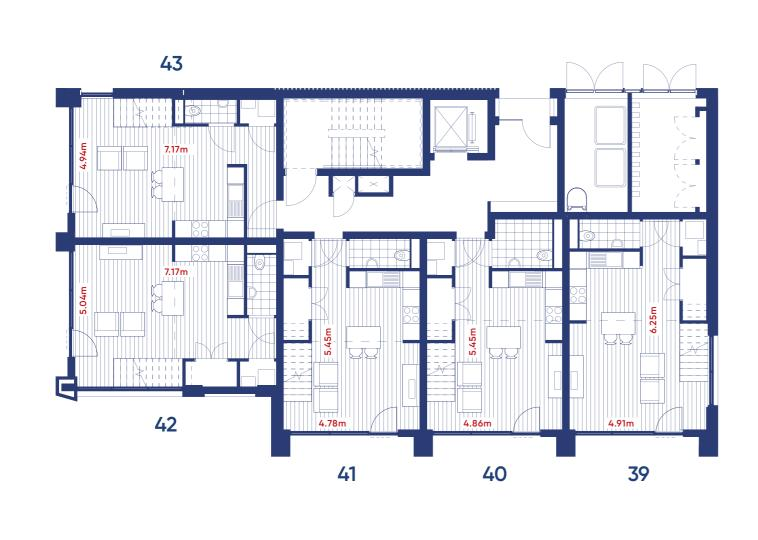
		B Q	
	Third fl	oor plan	
Apartment 36 - 1 bed 54 sq m / 581 sq ft	Apartment 35 - 2 bed 88 sq m / 947 sq ft	Apartment 34 - 2 bed 110 sq m / 1,184 sq ft	Apartment 33 - 1 bed 54 sq m / 581 sq ft
	Terrace	Terrace	

Fourth floor plan			
	Terrace 51 sq m / 549 sq ft	Terrace 60.01 sq m / 646 sq ft	





Block B3 / Apartments 39 – 52



Ground floor plan





First floor plan

Apartment 46 - 2 bed	Apartment 45 - 1 bed	Apartment 44 - 2 bed
77 sq m / 829 sq ft	46 sq m / 495 sq ft	81 sq m / 872 sq ft
Terrace	Terrace	Balcony
7.99 sq m / 86 sq ft	6.04 sq m / 65 sq ft	10.96 sq m / 118 sq ft



 Apartment 52 - 2 bed
 Apartment 51
 Apartment 50

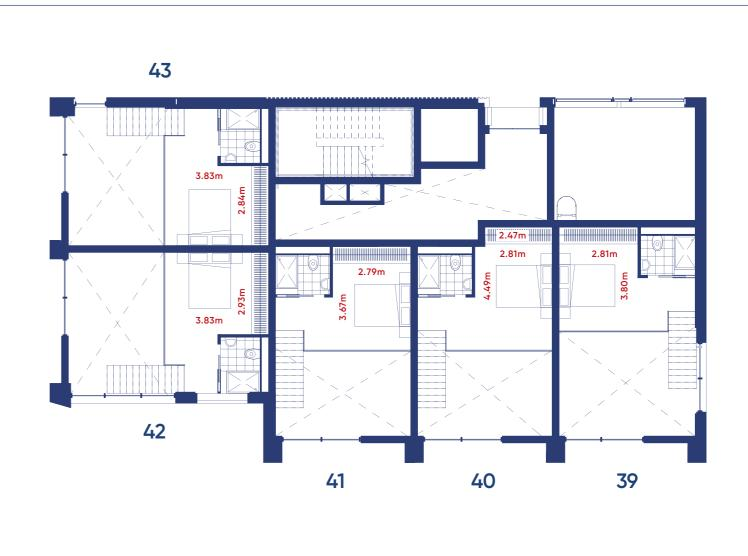
 76 sq m / 818 sq ft
 2 bed duplex
 3 bed duplex

 106 sq m / 1,141 sq ft
 126 sq m / 1,356 sq ft

 Terrace

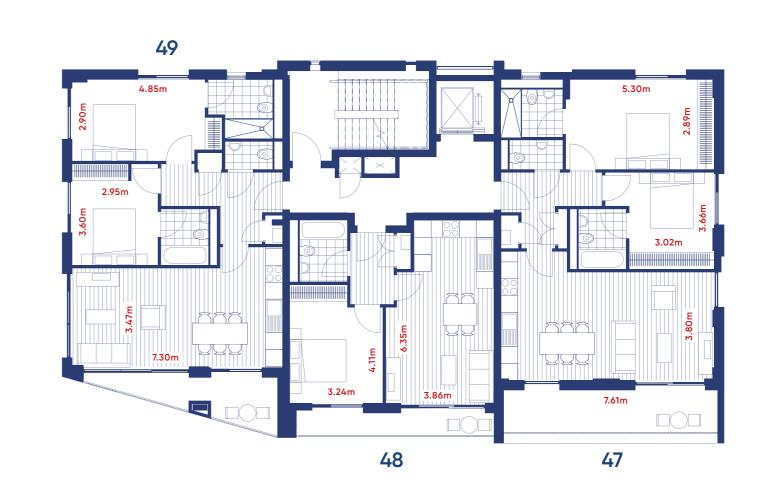
 6.97 sq m / 75 sq ft
 Terrace
 Terrace

 53.98 sq m / 581 sq ft
 14.96 sq m / 161 sq ft



Mezzanine plan

Mezzanine plan				
Apartment 43	Apartment 42	Apartment 41	Apartment 40	Apartment 39
1 bed duplex				
53 sq m / 570 sq ft	54 sq m / 581 sq ft	50 sq m / 538 sq ft	53 sq m / 570 sq ft	54 sq m / 581 sq ft



Second floor plan

	•	
Apartment 49 - 2 bed 77 sq m / 829 sq ft	Apartment 48 - 1 bed 46 sq m / 495 sq ft	Apartment 47 - 2 bed 81 sq m / 872 sq ft
Terrace 7.99 sq m / 86 sq ft	Terrace 6.04 sq m / 65 sq ft	Balcony 10.96 sq m / 118 sq ft



Fourth	floor	plan

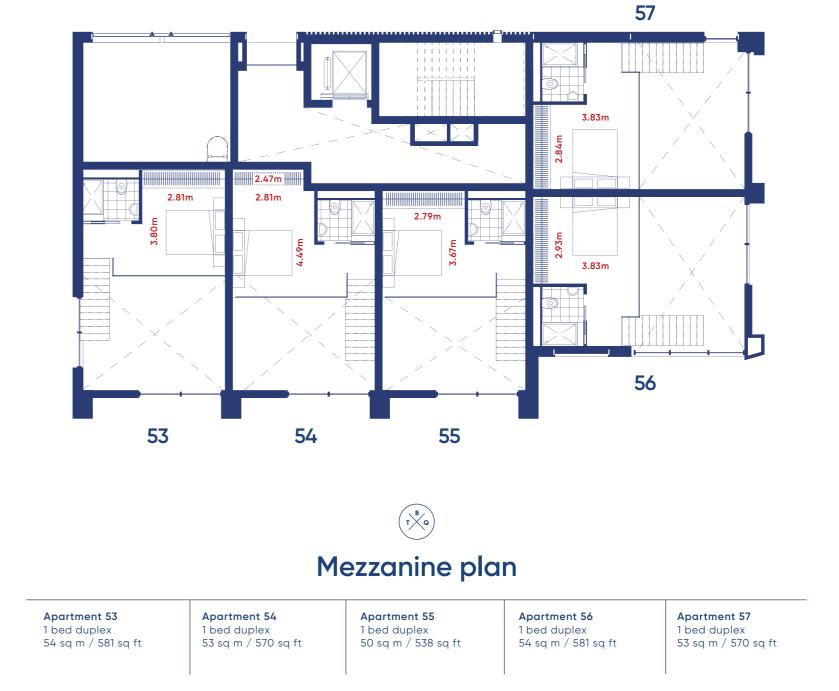
Apartment 51	Apartment 50
2 bed duplex	3 bed duplex
106 sq m / 1,141 sq ft	126 sq m / 1,356 sq ft
Terrace	Terrace
53.98 sq m / 581 sq ft	14.96 sq m / 161 sq ft





Block B4 / Apartments 53 - 66







Apartment 59 - 1 bed

46 sq m / 495 sq ft

Apartment 58 - 2 bed 81 sq m / 872 sq ft



Apartment 62 - 1 bed

46 sq m / 495 sq ft

6.04 sq m / 65 sq ft

Apartment 63 - 2 bed

77 sq m / 829 sq ft

Terrace 7.99 sq m / 86 sq ft



2 bed duplex

53.98 sq m / 581 sq ft

Terrace



Fourth floor plan

Apartment 64 3 bed duplex 126 sq m / 1,356 sq ft Terrace 17 sq m / 183 sq ft

Apartment 61 - 2 bed 81 sq m / 872 sq ft

Balcony 10.96 sq m / 118 sq ft

2 bed duplex 106 sq m / 1,141 sq ft Terrace 53.98 sq m / 581 sq ft

6.97 sq m / 75 sq ft

Apartment 60 - 2 bed

77 sq m / 829 sq ft

Apartment 64

3 bed duplex

Terrace

126 sq m / 1,356 sq ft

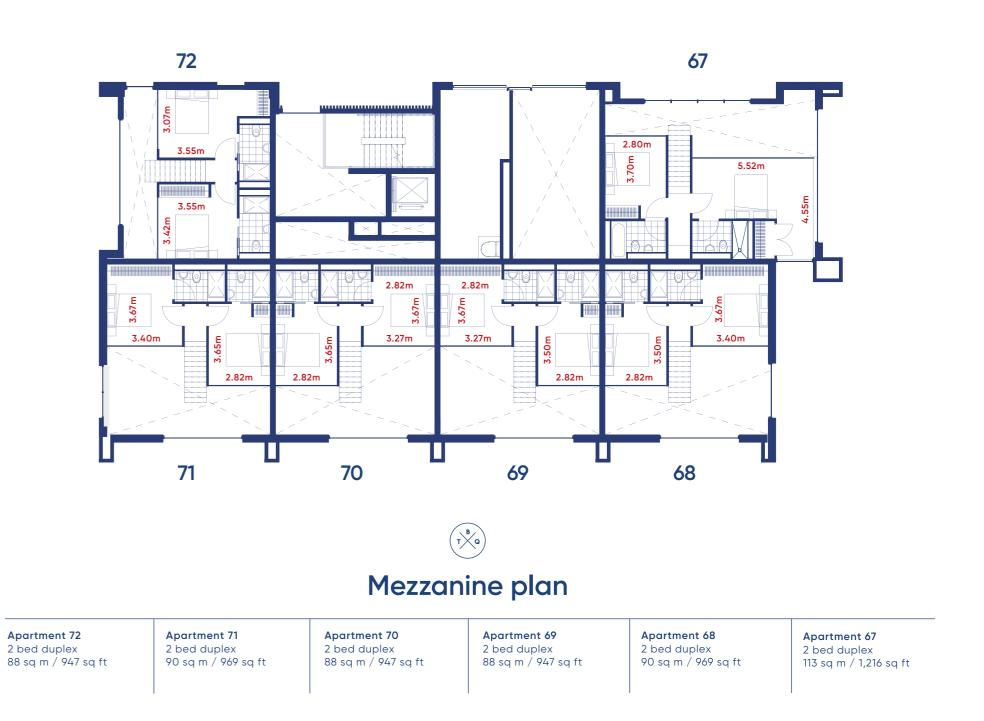
17 sq m / 183 sq ft





Block B5 / Apartments 67 – 86

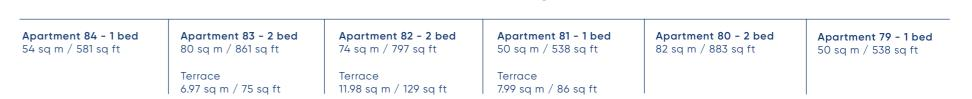








First floor plan					
Apartment 78 - 1 bed 53 sq m / 570 sq ft	Apartment 77 - 2 bed 80 sq m / 861 sq ft	Apartment 76 - 2 bed 74 sq m / 797 sq ft	Apartment 75 - 1 bed 50 sq m / 538 sq ft	Apartment 74 - 2 bed 81 sq m / 872 sq ft	Apartment 73 - 1 bed 50 sq m / 538 sq ft
	Terrace 6.97 sq m / 75 sq ft	Terrace 11.98 sq m / 129 sq ft	Terrace 7.99 sq m / 86 sq ft		





DISCLAIMER: These floors plans are for guidance purposes only and were prepared from preliminary plans and indicative layouts before the completion of the properties.



SPECIFCATION

NOTTINGHAM NG2



TRENT BRIDGE QUAYS

TRENT BRIDGE QUAYS

APARTMENT SPECIFICATION

Services	All mains services connected.
Heating and hot water	Gas heating provided via a central plant boiler system and metered in every apartment via a heat exchange unit.
Electrical	Brushed stainless steel effect sockets and switches throughout apartments, details on exact layout are available on request.
Kitchen	Contemporary kitchens with a range of fitted floor and wall units complete with modern square edge laminate work tops. Includes electric cooker hob and extractor, built in fridge/freezer, integrated dishwasher and integrated washer/dryer in all apartments.
Sanitaryware	Duravit sanitaryware and Hansgrohe brassware, mains pressure hot water, shower tray and screen in 1 beds, addition of a bath in 2 beds.
Doors	Contemporary doors throughout including brushed stainless steel ironmongery, fire rated doors where applicable.
Skirting and architrave	Pencil round skirting and architrave finished in white egg shell paint.
Decoration	White emulsion paint to all plastered walls and ceilings.
Ceramic tiling	Porcelonosa tiles to bathroom floors and part tiled walls in wet areas.
Flooring	Carpets in bedrooms and laminate throughout other than in wet areas.
Door entry	Keypad entry with intercom access from apartments.
TV distribution	Digital aerial and signal distribution to TV point in each apartment.
Telephone and data	Telephone/data cable to a single outlet in each apartment.

Disclaimer This brochure and the illustrations contained within are designed to give a general idea of the type of product on the development and how it can be decorated and furnished; they are not, however, to be taken as part of the specification or contract. Dimensions are as accurate as is practical, but they may vary depending on the internal finishes. The latest materials are always used and, therefore, certain modifications are always inevitable. Each prospective purchaser should, therefore, check the plans and specification of the product in which they are interested at the Sales Office before making a reservation. Purchasers should obtain the approved postal name of the development from the Sales Advisors upon reservation. The marketing name may not always be retained.

TOWN HOUSE SPECIFICATION

Services	All mains services connected.
Heating and hot water	Gas central heating provided via an ATAG sytem boiler.
Electrical	Brushed stainless steel effect sockets and switches throughout apartments, details on exact layout are available on request.
Kitchen	Contemporary Kensington kitchens with a range of fitted floor and wall units complete with modern square edge laminate work tops. Integrated appliances including Bosch electric oven, hob and extractor hood with Hotpoint fridge/freezer, dishwasher and washer/dryer.
Sanitaryware	Duravit sanitaryware and Hansgrohe brassware, mains pressure hot water showers.
Doors	Contemporary doors throughout including brushed stainless steel ironmongery, fire rated doors where applicable.
Lighting	Recessed LED spots to kitchen and bathrooms, under cupboard LED to kitchen, pendants to living room and hall, LED bulkhead to front outs.
Outside	Block paved parking space, paved rear patio and turfed rear lawn with timber fencing.
Skirting and architrave	Pencil round skirting and architrave finished in white egg shell paint.
Decoration	White emulsion paint to all plastered walls and ceilings.
Ceramic tiling	Porcelonosa tiles to bathroom floors and part tiled walls in wet areas.
Flooring	Carpets in bedrooms and laminate throughout other than in wet areas.
TV distribution	Digital aerial and Freeview signal distribution to TV point in living room and bedroom.
Telephone and data	Virgin and BT Fibre data cable to a single outlet in living room.

Disclaimer This brochure and the illustrations contained within are designed to give a general idea of the type of product on the development and how it can be decorated and furnished; they are not, however, to be taken as part of the specification or contract. Dimensions are as accurate as is practical, but they may vary depending on the internal finishes. The latest materials are always used and, therefore, certain modifications are always inevitable. Each prospective purchaser should, therefore, check the plans and specification of the product in which they are interested at the Sales Office before making a reservation. Purchasers should obtain the approved postal name of the development from the Sales Advisors upon reservation. The marketing name may not always be retained.





Elevate Property Group

E: info@elevatepropertygroup.co.uk T: 0121 272 5729 INVESTIN PLC

Investin Plc

www.investinplc.com T: 0203 675 4000